

3GNSSX-XX-X ANTENNA FAMILY

FRPA Footprint Multi-Frequency GNSS Antenna

The 3GNSSX-XX-X is a multi-frequency antenna for assured position, navigation and timing (PNT) reception. This wideband antenna operates across GPS, GLONASS, Galileo and BeiDou frequencies for true Global Navigation Satellite System (GNSS) reception.

The baseplate is compatible with standard Fixed Reception Pattern Antenna (FRPA) mounting holes for easy installation onto new and existing platforms. An O-ring seal is included on the antenna base to ensure sealing between the antenna and the platform.

The product family is available in passive and active (amplified) configurations. The active circuitry is designed to support a wide range of input voltages with low current consumption. The passive design is ideal for installations where the antenna is located close to the receiver.

Antcom can customize this product family to meet your specific requirements. Please contact us for more information about customization options.

BENEFITS

- Standard FRPA mount for easy installation
- Multi-frequency GNSS coverage for assured PNT

FEATURES

- · Maximum multi-frequency, multi-constellation coverage
- FRPA compatible mounting holes and footprint
- Passive or active (amplified) configurations available
- DC power input through RF connector
- Connector options available
- Paint color options available



OPTIONS

COLOR

- Gloss White
- Lusterless Gray
- Olive Drab Green
- Lusterless Black
- Desert Tan

CONNECTOR

- SMATNC
- Type N
- TNC Bulkhead

LNA GAIN

- 33 dB LNA
- Passive

"These items are controlled by the U.S. Government and authorized for export only to the country of ultimate destination for use by the ultimate consignee or end-user(s) herein identified. They may not be resold, transferred or otherwise disposed of to any other country or to any person other than the authorized ultimate consignee or end-user(s), either in their original form or after being incorporated into other items, without first obtaining approval from the U.S. Government or as otherwise authorized by U.S. law and regulations."

ELECTRICAL

Frequency Range	
L1 GLONASS	1598.06-1609.31 MHz
L1 GPS	1575.42 ± 15 MHz
E1 Galileo	
B1 BeiDou	
L-Band Correction	1539-1559 MHz
L2 GPS	1227.60 ± 15 MHz
L2 GLONASS	1242.94-1251.69 MHz
E5b Galileo	1207.14 ± 10.23 MHz
B2/B2b BeiDou	
L5 GPS	1176.42 ± 12 MHz
E5a Galileo	
B2a BeiDou	
L5 NavIC	
VSWR	< 2.0:1
Impedance	50 ohms
Polarization	RHCP

MECHANICAL & ENVIRONMENTAL

Designed to:

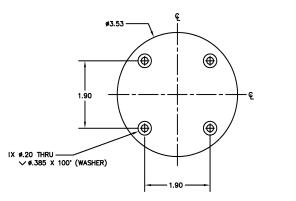
Weight	12.4 oz Typical
Temperature	-55°C to +85°C
Altitude	70,000 ft
Vibration	> 30 Grms

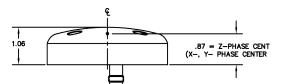
TYPICAL LNA PERFORMANCE

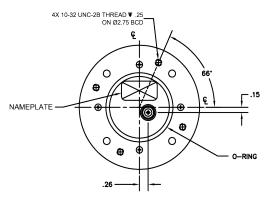
LNA Gain	See Options Table
LNA Noise Figure	3.5 dB
LNA P1dB Out	+8 dBm
LNA DC Power	(2.7 - 15) V
	<40 mA

LIMITING & FILTERING

Power Handling	1 Watt CW









3GNSSX-XX-X

A = 33 dB LNA P = Passive

> Connector S = SMA T = TNC N = Type N

TB = TNC Bulkhead

Color (PER AMS-STD-595)
1 = Gloss White #17925
2 = Lusterless Gray #36320
3 = Olive Drab Green #34094
4 = Lusterless Black #37038
5 = Desert Tan #33446



Phone: +1-310-782-1076 Fax: +1-310-782-1086 Email: sales.pi.antcom@antcom.com Web: antcom.com

©2021 ANTCOM CORP. ALL RIGHTS RESERVED. SPECIFICATIONS SUBJECT TO CHANGE WITHOUT NOTICE.

